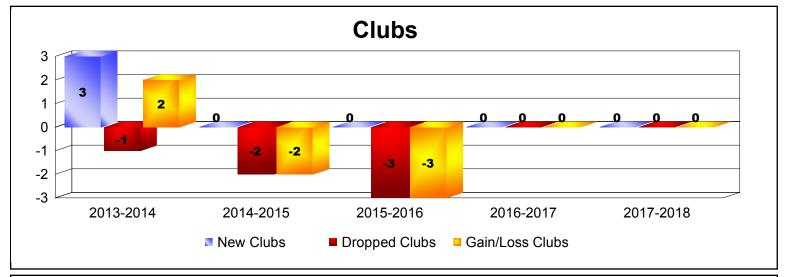
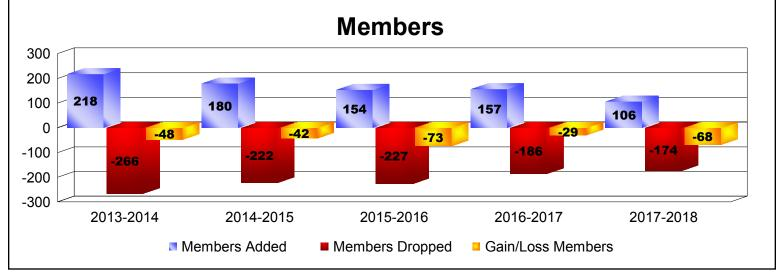
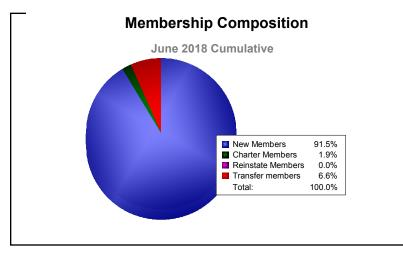
District 18 L

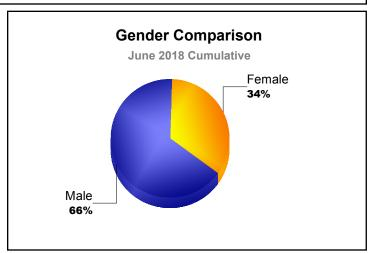
As of June 2018 Cumulative

Year	New Clubs	Dropped Clubs	Gain/ Loss Clubs	New Members	Charter Members	Reinstate Members	Transfer Members	Total Member Added	Total Members Dropped	Gain/ Loss Members
2013-2014	3	-1	2	134	67	7	10	218	-266	-48
2014-2015	0	-2	-2	156	3	5	16	180	-222	-42
2015-2016	0	-3	-3	119	3	4	28	154	-227	-73
2016-2017	0	0	0	145	1	2	9	157	-186	-29
2017-2018	0	0	0	97	2	0	7	106	-174	-68
Average	1	-1	-1	130	15	4	14	163	-215	-52









MBR0065 Page 1 of 1 8/27/2018 9:25:00AM